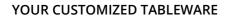
CREATE YOUR CUSTOMIZED TABLEWARE





Stefan van Sprang - Aan de Poel - The Netherlands

STUDIO RAW



Exclusive tableware that seamlessly matches your dishes? This is possible at Studio RAW. Design your signature tableware collection in only three steps.

Studio RAW is an in-house production studio for tailored, handmade tableware. It represents craftsmanship and handmade, ground-breaking creativity. Studio RAW is all about the freedom to bring your own ideas to life. The studio functions as a creative centre where new innovative concepts, glazes and finishes are being developed under the guidance of Martin Blommaert, ceramic technician and chief designer.

TAILOR-MADE TABLEWARE

Creating a dish goes hand in hand with the right tableware. You can have your own signature line of tableware developed in only three simple steps:

1. Choose your shape. 2. Choose your glazing option and glazes. 3. Place your order.



THE ART OF GLAZING

THE FINE ART OF GLAZING IS MASTERED IN THE STUDIO, MEANING GLAZES ARE ONLY APPLIED BY HAND. WE USE SPECIAL TECHNIQUES SUCH AS CENTRE APPLICATION, HAND BRUSH APPLICATION AND GLAZE MIXING. MANY OF THE SPECIAL GLAZES THAT WE OFFER AT STUDIO RAW CANNOT BE PRODUCED IN BIG INDUSTRIAL KILNS BECAUSE OF THE REQUIRED COMPLEX TEMPERATURE PROGRAMS. THIS MEANS THAT OUR HANDMADE TABLEWARE CANNOT BE REPRODUCED ON A BIG SCALE BY MASS PRODUCTION FACILITIES.

till the end. The beauty of handmade items is to be found in to guarantee that every single item that is produced in our the imperfections resulting from various factors. studio is handmade and unique!

> CENTRE APPLICATION This special technique is mastered by our ceramic technician and can only be done by hand.

SPRAY BOOTH We master different spraying techniques to achieve thicker or thinner layers.

The art of glazing



All of our products are entirely handmade from the beginning Each item truly has its own character. We are proud to be able

MIXING GLAZES We mix different ingredients to create our own unique glazes. CHIPPED EDGES Chipped edges are glazed and brushed by hand.

CREATE AN OPTIMAL DINING EXPERIENCE BY SERVING A DISH ON A TAILOR-MADE VITRIFIED STONEWARE PLATE. YOU CAN HAVE YOUR OWN SIGNATURE COLLECTION OF TABLEWARE DEVELOPED IN JUST THREE SIMPLE STEPS:

CHOOSE YOUR GLAZING OPTION AND GLAZES

Check the 'how to choose your glaze' section in the back of this brochure. Choose a glazing option that is available for your shape. Choose your glazes from the glazing index.



Stefan van Sprang - Aan de Poel - The Netherlands

Visit our online configurator: https://configurator.stylepoint.eu

HOW IT WORKS



CHOOSE YOUR SHAPE

You can choose from a wide variety of different shapes and sizes. Each page of this brochure is dedicated to a particular shape. Each shape has its own set of glazing options.





PLACE YOUR ORDER After you have chosen a shape and glaze you can place your order.





SHAPE: DEEP PLATE - ART. NR. SRH015 - SIZE: 26,5 CM

Check the 'How to choose your glaze' section in de back of this brochure to choose the right glazing option.

NAME SRH015

OPTION 1	SINGLE COLOUR GLAZING	
	GLAZE A	Number A
OPTION 2	DUAL COLOUR GI	LAZING
TOP -	GLAZE A	Number A
	GLAZE B	Number B
BOTTOM -	GLAZE A GLAZE C	Number A
	GLAZE C	Number C
EXTRA	CHIP OPTION (SEE	E PAGE 59 FOR EXPLANATION)
D1 + CHIP COI	LOR . 1 / 2 / .	3
D2 + CHIP COI	LOR . 1 / 2 / .	3
D4 + CHIP COI	LOR . 1 / 2 /	3
D5 + CHIP COI	LOR . 1 / 2 / .	3

Terms and conditions

Glaze A21 is not available for this shape. Category B and C glazes cannot be combined. Minimum order quantity of 28 pieces. Please take into account 10% more or less delivery margin.



015 .



Check the 'How to choose your glaze' section in de back of this brochure to choose the right glazing option.

NAME SRH001

OPTION 1	SINGLE COLOUR GLAZING	
	GLAZE A	Number A
OPTION 2	DUAL COLOUR G	LAZING
тор – воттом –	GLAZE A	Number A
	GLAZE B	Number B
	GLAZE A	Number A
	GLAZE C	Number C
EXTRA	CHIP OPTION (SE	E PAGE 59 FOR EXPLANATION)
D1 + CHIP COLOR .1 / .2 / .3		
D2 + CHIP COLOR		
D4 + CHIP COLOR .1 / .2 / .3		
D5 + CHIP COI	LOR .1 / .2 /	.3

Terms and conditions

Glaze A21 is not available for this shape. Category B and C glazes cannot be combined. Minimum order quantity of 28 pieces. Please take into account 10% more or less delivery margin.



SHAPE: DEEP PLATE - ART. NR.: SRH001 - SIZE: 21 CM







Jordy Middelbosch - The Netherlands





SR1011


SHAPE: CRACKED BOWL - ART. NR.: SR1011 - SIZE: 21,5 CM

Check the 'How to choose your glaze' section in de back of this brochure to choose the right glazing option.

NAME SR1011

OPTION 1	SINGLE COLOUR GLAZING	
	GLAZE A	Number A
OPTION 2	DUAL COLOUR	R GLAZING
TOP -	GLAZE A GLAZE B	Number A
	GLAZE B	Number B
воттом –	GLAZE A	Number A
	GLAZE C	Number C

Terms and conditions Glaze A21 is not available for this shape. Category B and C glazes cannot be combined. Minimum order quantity of 28 pieces. Please take into account 10% more or less delivery margin.



Check the 'How to choose your glaze' section in de back of this brochure to choose the right glazing option.

NAME SRH014


OPTION 1	SINGLE COLOUR GLAZING	
	GLAZE A	Number A
OPTION 2	DUAL COLOUR G	GLAZING
TOP -	GLAZE A GLAZE B	Number A
	GLAZE B	Number B
воттом –	GLAZE A	Number A
	GLAZE C	Number C

Terms and conditions

Glaze A24 and A27 are only available as single colour glaze. Glaze A21 and A25 are not available for this shape. Category B and C glazes cannot be combined. Minimum order quantity of 28 pieces. Please take into account 10% more or less delivery margin.



SHAPE: STUMP DEEP PLATE - ART. NR: SRH014 - SIZE: 20 CM





SHAPE: PLATE WITH RAISED EDGES LOW - ART. NR.: SRH011 - DIAM.: 23 CM

Check the 'How to choose your glaze' section in de back of this brochure to choose the right glazing option.

	NAME SRH011	
OPTION 1	SINGLE COLOUR GLAZING	
	GLAZE A	Number A
OPTION 2	DUAL COLOUR GLAZING	
	GLAZE A GLAZE B	Number A
	GLAZE B	Number B
воттом –	GLAZE A	Number A
EXTRA	CHIP OPTION (SEE PAGE 59 FOR EXPLANATION)	

D1 + CHIP COLOR .1 / .2 / .3 D2 + CHIP COLOR .1 / .2 / .3

Terms and conditions

Glaze A24 and A27 are only available as single colour glaze. Glaze A2, A3, A4, A8, A17, A21, A22, C1 and C2 are not available for this shape. Category B and C glazes cannot be combined. Minimum order quantity of 28 pieces. Please take into account 10% more or less delivery margin.

011 - ART. NR.: SRH011 - DIAM.: 23 C









Check the 'How to choose your glaze' section in de back of this brochure to choose the right glazing option.

	NAME SRH005		
OPTION 1	SINGLE COLOUR GLAZING		
	GLAZE A	Number A	
OPTION 2	DUAL COLOUR G	GLAZING	
TOP - GL	GLAZE A GLAZE B	Number A	
	GLAZE B	Number B	
воттом –	GLAZE A	Number A	
EXTRA	CHIP OPTION (SE	EE PAGE 59 FOR EXPLANATION)	
D1 + CHIP CO	LOR .1 / .2 /	.3	
D2 + CHIP COLOR . 1 / . 2 / . 3			
D4 + CHIP CO	LOR .1 / .2 /	.3	
D5 + CHIP CO	LOR .1 / .2 /	.3	

Terms and conditions

Glaze A24 and A27 are only available as single colour glaze. Glaze A1, A2, A3, A4, A8, A17, A21, A22, C1 and C2 are not available for this shape. Category B and C glazes cannot be combined. Minimum order quantity of 28 pieces. Please take into account 10% more or less delivery margin.

SHAPE: PLATE WITH RAISED EDGES - ART. NR.: SRH005 - SIZE: 20 CM







SHAPE: PLATE WITH RAISED EDGES - ART. NR.: SRH004 - SIZE: 15 CM

Check the 'How to choose your glaze' section in de back of this brochure to choose the right glazing option.

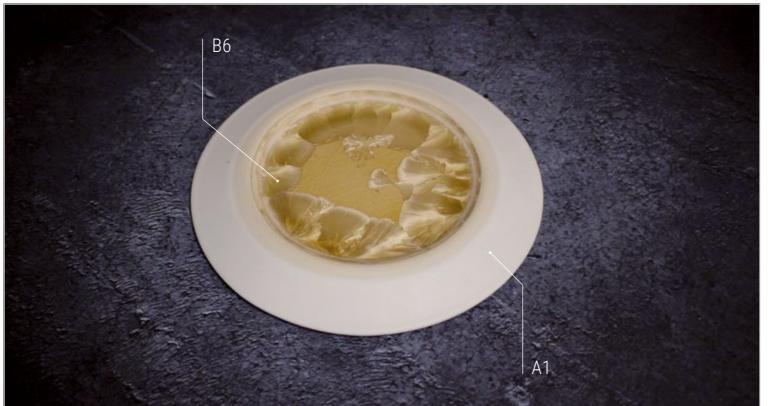
NAME SRH004		
OPTION 1 SINGLE COLOU	SINGLE COLOUR GLAZING	
GLAZE A	Number A	
OPTION 2 DUAL COLOUR	R GLAZING	
TOP - GLAZE A	Number A	
GLAZE B	Number B	
BOTTOM - GLAZE A	Number A	
EXTRA CHIP OPTION	(SEE PAGE 59 FOR EXPLANATION)	
D1 + CHIP COLOR 1 / .1 / .2 /	□.3	
D2 + CHIP COLOR .1 / .2 / .3		
D4 + CHIP COLOR 1 / .1 / .2 /	□.3	
D5 + CHIP COLOR .1 / .2 /	□.3	

Terms and conditions

Glaze A24 and A27 are only available as single colour glaze. Glaze A1, A2, A3, A4, A8, A17, A21, A22, C1 and C2 are not available for this shape. Category B and C glazes cannot be combined. Minimum order quantity of 28 pieces. Please take into account 10% more or less delivery margin.



Chanel Cuisine - The Netherlands







Check the 'How to choose your glaze' section in de back of this brochure to choose the right glazing option.

NAME SRH006

OPTION 1	SINGLE COLOUR GLAZING	
	GLAZE A	Number A
	GLAZE B	Number B
OPTION 3	CENTRE COLOUR GLAZING	
RIM –	GLAZE A	Number A
	GLAZE A GLAZE C	Number C
CENTRE -	GLAZE A	Number A
	GLAZE B	Number B

Terms and conditions

All glazes are available for this shape. Category B and C glazes cannot be combined. Bottom will be glazed with a category A glaze. Minimum order quantity of 28 pieces. Please take into account 10% more or less delivery margin.

SHAPE: TOWER PLATE - ART. NR.: SRH006 - SIZE: 22 X 2,5 CM



SHAPE: TOWER PLATE - ART. NR.: SRH007 - SIZE: 25 X 2,5 CM

Check the 'How to choose your glaze' section in de back of this brochure to choose the right glazing option.

NAME SRH007

OPTION 1	SINGLE COLOUR GLAZING	
	GLAZE A	Number A
	GLAZE B	Number B
OPTION 3	CENTRE COLOUR	RGLAZING
	GLAZE A GLAZE C	Number A
RIM –	GLAZE C	Number C
CENTRE -	GLAZE A	Number A
	GLAZE B	Number B

Terms and conditions


All glazes are available for this shape. Category B and C glazes cannot be combined. Bottom will be glazed with a category A glaze. Minimum order quantity of 28 pieces. Please take into account 10% more or less delivery margin.



007 .: SRH007 - SIZE: 25 X



Stefan van Sprang - Aan de Poel - The Netherlands



SHAPE: DOUBLE RIMMED PLATE WITH CENTRE - ART. NR.: SRH008 - SIZE: 27 X 2,5 CM

Check the 'How to choose your glaze' section in de back of this brochure to choose the right glazing option.


NAME SRH008 OPTION 1 SINGLE COLOUR GLAZING GLAZE A Number A GLAZE B Number B OPTION 3 CENTRE COLOUR GLAZING GLAZE A Number A CENTRE Number B GLAZE B GLAZE A Number A GLAZE B Number B RIM -GLAZE C Number C

Terms and conditions

All glazes are available for this shape. Category B and C glazes cannot be combined. Bottom will be glazed with a category A glaze. Minimum order quantity of 28 pieces. Please take into account 10% more or less delivery margin.



SRH008



Check the 'How to choose your glaze' section in de back of this brochure to choose the right glazing option.


NAME SRH009


OPTION 1	SINGLE COLOUR GLAZING	
	GLAZE A	Number A
OPTION 2	DUAL COLOUR GLAZING	
TOP -	GLAZE A	Number A
	GLAZE B	Number B
воттом –	GLAZE A	Number A

Terms and conditions Glaze A21 is not available for this shape. Category B and C glazes cannot be combined. Minimum order quantity of 28 pieces. Please take into account 10% more or less delivery margin.



SHAPE: OVAL MANTA PLATE - ART. NR.: SRH009 - SIZE: 27 CM







Check the 'How to choose your glaze' section in de back of this brochure to choose the right glazing option.

	NAME SRH010	
OPTION 1	SINGLE COLOUR GLAZING	
	GLAZE A	Number A
OPTION 2	DUAL COLOUR G	ILAZING
	GLAZE A GLAZE B	Number A
TOP -	GLAZE B	Number B
BOTTOM -	GLAZE A	Number A
	GLAZE C	Number C
EXTRA	CHIP OPTION (SE	E PAGE 59 FOR EXPLANATION)
D1 + CHIP COLOR		
D2 + CHIP COLOR . 1 / . 2 / . 3		
D3 + CHIP COLOR .1 / .2 / .3		

Terms and conditions

All glazes are available for this shape. Category B and C glazes cannot be combined. Glaze A21 is not available for this shape. Minimum order quantity of 28 pieces. Please take into account 10% more or less delivery margin.



SHAPE: COUPE PLATE DEEP - ART. NR.: SRH010 - SIZE: 24 CM





Jordy Middelbosch - The Netherlands

| B8



SRH013

Check the 'How to choose your glaze' section in de back of this brochure to choose the right glazing option.

	NAME SRH013	
OPTION 1	SINGLE COLOUR GLAZING	
	GLAZE A	Number A
OPTION 2	DUAL COLOUR G	LAZING
TOP -	GLAZE A	Number A
	GLAZE A GLAZE B	Number B
	GLAZE A GLAZE C	
	GLAZE C	Number C
EXTRA	CHIP OPTION (SE	E PAGE 59 FOR EXPLANATION)
D1 + CHIP COLOR . 1 / . 2 / . 3		
		-

D2 + CHIP COLOR .1 / .2 / .3 D3 + CHIP COLOR .1 / .2 / .3

Terms and conditions Glaze A21 is not available for this shape. Category B and C glazes cannot be combined. Minimum order quantity of 28 pieces. Please take into account 10% more or less delivery margin.



SHAPE: COUPE PLATE DEEP - ART. NR.: SRH013 - SIZE 20 CM





SR1001

SHAPE: ROUND PLATE ON FOOT - ART. NR.: SR1001 - SIZE: 28,5 CM

Check the 'How to choose your glaze' section in de back of this brochure to choose the right glazing option. NAME SR1001

		• •				
OPTION 1	SINGLE COLOUR GLAZING					
	GLAZE A	Number A				
OPTION 2	DUAL COLO	UR GLAZING				
TOP -	GLAZE A	Number A				
BOTTOM -	GLAZE A	Number A				
OPTION 3	CENTRE COL	LOUR GLAZING				
	GLAZE A	Number C				
RIM ⊣	GLAZE C	Number A				
EXTRA	CHIP OPTIO	N (SEE PAGE 59 FOR EXPLANATION)				
D1 + CHIP COI	_OR 🗆 .1 / 🗆 .	2 / 🗌 .3				
D2 + CHIP COI	_OR 🗌 .1 / 🗌 .	2 / 🗌 .3				
EXTRA POSITION CENTRE APPLICATION						
If ontion 3 is chosen, please make your choice						

If option 3 is chosen, please make your choice...

 \Box APPLICATION IN CENTRE \bigcirc

Terms and conditions

Glaze A15, A16, A19, A21, A25 and all category B glazes are not available for this shape. Centre application is only available with a C glaze in combination with glaze A1, A2, A3, A4, A5 or A6. Bottom will be glazed with a category A glaze. Minimum order quantity of 28 pieces. Please take into account 10% more or less delivery margin.



APPLICATION OFF-CENTRE





Simon Petutschnig - Fera Palma Restaurant & Bar - Spain

SR1002

SHAPE: ROUND PLATE ON FOOT - ART. NR.: SR1002 - SIZE: 22 CM

Check the 'How to choose your glaze' section in de back of this brochure to choose the right glazing option.

NAME SR1002

OPTION 1	SINGLE COLOUR GLAZING					
	GLAZE A	Number A				
OPTION 2	DUAL COLOUR G	LAZING				
TOP -	GLAZE A	Number A				
	GLAZE B	Number B				
воттом ⊣	GLAZE A	Number A				
OPTION 3	CENTRE COLOUR	GLAZING				
CENTRE ⊣	GLAZE A	Number C				
RIM ⊣	GLAZE C	Number A				
EXTRA	CHIP OPTION (SE	E PAGE 59 FOR EXPLANATION)				
D1 + CHIP COL	OR . 1 / . 2 /	3				
D2 + CHIP COLOR . 1 / . 2 / . 3						
D3 + CHIP COLOR .1 / .2 / .3						
EXTRA	POSITION CENTR	E APPLICATION				

If option 3 is chosen, please make your choice...

 \Box APPLICATION IN CENTRE \bigcirc

Terms and conditions

Glaze A21 is not available for this shape. Category B and C glazes cannot be combined. Centre application is only available with a C glaze in combination with glaze A1, A2, A3, A4, A5 or A6. Bottom will be glazed with a category A glaze. Minimum order quantity of 28 pieces. Please take into account 10% more or less delivery margin.



APPLICATION OFF-CENTRE





SR1003

Check the 'How to choose your glaze' section in de back of this brochure to choose the right glazing option.

NAME SR1003 SINGLE COLOUR GLAZING **OPTION 1** GLAZE A Number A OPTION 2 DUAL COLOUR GLAZING GLAZE A Number A TOP GLAZE B Number B BOTTOM - GLAZE A Number A ... CHIP OPTION (SEE PAGE 59 FOR EXPLANATION) EXTRA

D1 + CHIP COLOR .1 / .2 / .3 D2 + CHIP COLOR .1 / .2 / .3

Terms and conditions Glaze A21 is not available for this shape. Category B and C glazes cannot be combined. Minimum order quantity of 28 pieces. Please take into account 10% more or less delivery margin.

SHAPE: SIDE PLATE ON FOOT - ART. NR.: SR1003 - SIZE: 14 CM

ONE OF A KIND STILL A FAMILY



WE CREATE UNIQUE AND ONE OF A KIND DESIGNS BY USING REACTIVE GLAZES. RANDOM PATTERNS AND COLOUR DIFFERENCES WILL APPEAR. HIGLY REACTIVE GLAZES ARE MARKED WITH A B IN THE GLAZING INDEX.

REACTIVE GLAZES MAKE EVERY ITEM UNIQUE AND ALL UNIQUE ITEMS TOGETHER STILL FORM A FAMILY.



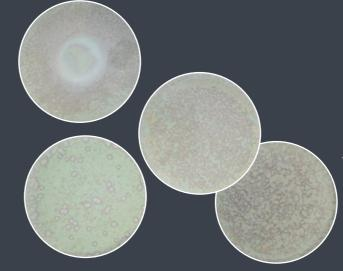
Many of the special glazes developed by our studio are highly reactive and truly unique. All single items are one of a kind and all together they still form a family. That is the power of Studio RAW!

More info? See page 'Reactive Glazes'.

REACTIVE GLAZES

CRYSTAL GLAZES

VARIATION GOLD/ BRONZE




VULCANIC BLACK

A FEW EXAMPLES OF HIGHLY REACTIVE GLAZES. EVERY ITEM IS UNIQUE AND TOGETHER THEY STILL FORM A FAMILY. HIGHLY REACTIVE GLAZES ARE MARKED WITH A B IN THE GLAZING INDEX



VARIATION GREEN MISTY



GLAZING INDEX

CHOOSE YOUR GLAZE FROM THE INDEX BELOW. THE GLAZES ARE NUMBERED AND CATEGORISED. DEPENDING ON YOUR CHOICE OF GLAZING, PLEASE CHOOSE A GLAZE FROM CATEGORY A, B AND/OR C.

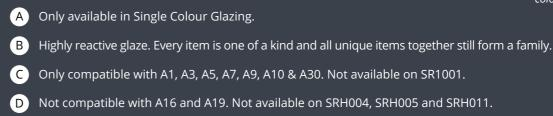




GLAZES CAT. B



INDEX





WARNING!

The plates have a volcanic glaze. Pliling, bumping or hard pressure of objects can possibly result in the release of volcanic glaze flakes. Always check before use whether the plates are free of flakes. Due to possible health risks, these flakes are not fit for human consumption. Volcanic glazing is purely decorative and is not meant to be eaten from or to cut on its surface. Do not serve meals on the surface on which the volcanic glazing is. Washing and cleaning of these plates should ideally be done in an industrial dish washing machine.

> General note: The actual colour may deviate from the given example

HOW TO CHOOSE YOUR GLAZE

THERE ARE 3 GLAZING OPTIONS YOU CAN CHOOSE FROM TO CREATE YOUR OWN TABLEWARE. USE THE EXAMPLES BELOW TO MAKE YOUR CHOICE.

A. CHOOSE YOUR CHIP OPTION





Even



7 Brown

EXAMPLES



Option A (D1)

+ Option B (.2) =

D1.2

+ Option B (.3) = D2.3

	POSSIBILE COMBINATIONS							
Plate	D1: Chipped	D2: Chipped - parts	D3: Carved & chipped - half	D4: Chipped bulldog - a third	D5: Chipped bulldog - full			
SR1001	Yes	Yes	No	No	No			
SR1002	Yes	Yes	Yes	No	No			
SR1003	Yes	Yes	No	No	No			
SR1011	No	No	No	No	No			
SRH001	Yes	Yes	No	Yes	Yes			
SRH004	Yes	Yes	No	Yes	Yes			
SRH005	Yes	Yes	No	Yes	Yes			
SRH006	No	No	No	No	No			
SRH007	No	No	No	No	No			
SRH008	No	No	No	No	No			
SRH009	No	No	No	No	No			
SRH010	Yes	Yes	Yes	No	No			
SRH011	Yes	Yes	No	No	No			
SRH013	Yes	Yes	Yes	No	No			
SRH014	No	No	No	No	No			
SRH015	Yes	Yes	No	Yes	Yes			



OPTION 3 CENTRE COLOUR GLAZING



EXTRA CHIPPED EDGES

This extra option is available for SR1001, SR1002, SR1003, SRH001, SRH004, SRH005, SRH010, SRH011, SRH013 and SRH015.



The edges will be chipped by hand so all chipped plates are unique and one of a kind. The chipped edges will be treated with a special wax-glazing.

EXTRA POSITION CENTRE APPLICATION

This extra option is only available for SR1001 and SR1002.



We apply a perfect circle by hand. You can choose to have the circle placed in the centre or slightly off-centre. Centre application is only available with a C glaze in combination with glaze A1, A2, A3, A4, A5 or A6.



Chipped bulldog -A third



D5 Chipped bulldog -Full

B. CHOOSE YOUR COLOUR









Option A (D3) + Option B (.1) = D3.1



BYSTUDIORAW.COM





+31 30 687 84 84





STUDIO RAW PART OF STYLEPOINT BV MAARSSENBROEKSEDIJK 2B 3542 DN UTRECHT THE NETHERLANDS